

TETP Insights Dashboard Analytics - August 2023

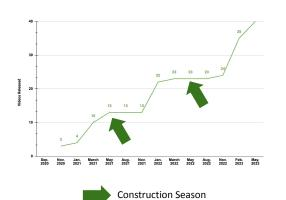
CDOT Colleague YouTube Channel

• Subscribers: 1,061 (+67 since May 2023)

Program at a Glance

- Over 6.5 hours of Engineering Insight videos
- 40 videos published as of Aug. 2023
- 10 Subject Matter Expert contributors

Total Video Publications



Topics with Highest Audience Retention*

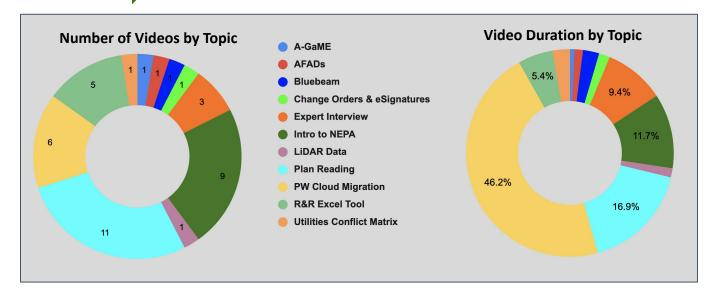
- 1. Intro to NEPA Series 61.8% of 5:16 (Avg duration of videos in series) (-0.4% since May 2023)
- 2. Plan Reading Series 56.2% of 6:13 (Avg duration of videos in series (+0.2% since May 2023)
- 3. A-GaME 34.1% of 2:54 (+0% since May 2023)
- 4. Automated Flagger Assistance Devices 33.5% of 5:22 (-0.8% since May 2023)
- 5. ProjectWise Active Project Cloud Migration FAQs 33.5% (-0.8% since May 2023)

*Average percentage of a video the audience watches per view

Links

- Analytics Spreadsheet
- TETP Insights Webpage
- <u>TETP Insights YouTube Playlist</u>
- Aug. 2022 Insights Dashboard
- Nov. 2022 Insights Dashboard
- May. 2023 Insights Dashboard





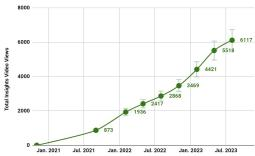
Videos with Most Views - Last 90 Days

- 1. Intro to NEPA What is NEPA? 122
- 2. Bluebeam Studio Sessions 35
- 3. Plan Reading 9 Plan & Profile Views 28
- 4. Downloading LiDAR Data 25
- 5. Intro to NEPA: NEPA Process 24

Videos with Most Watch Time - Last 90 Days:

- 1. Intro to NEPA What is NEPA 3.3 hours
- 2. Plan Reading 9 Plan & Profile Views 3.2 hours
- 3. ProjectWise Active Project Cloud Migration Outreach Session 5 (Full Session) 1.5 hours
- 4. Plan Reading 1 Agenda & Understanding the Contract 1.4 hours
- 5. Downloading LiDAR Data 1 hour

Total Video Views



Videos with Most Views - All Time:

- 1. Bluebeam Studio Sessions 793 (+53 since May 2023)
- Intro to NEPA What is NEPA? 625 (+128 since May 2023)
- AFADs 538
 (+43 since May 2023)
- 4. ProjectWise Cloud Migration Full Session 421 (+26 since May 2023)
- 5. A-GaME 408 (+20 since May 2023)

300 289.5 320.3 32

Total Watch Time (Hours)

Videos with Most Watch Time - All Time:

- ProjectWise Cloud Migration Full Session 66.8 hours (+3.5 since May 2023 report)
- Bluebeam Studio Sessions 38.5 hours (+3.2 since May 2023 report)
- 3. Intro to NEPA What is NEPA? 19.7 hours (+3.6 since May 2023 report)
- 4. Utility Conflict Matrix 19.1 hours (+0.8 since May 2023 report)
- AFADs 18.3 hours (+1.4 Since May 2023 report)

