
# I-25 Express Lanes Monthly Progress Report July, 2006





### **TABLE OF CONTENTS**

		PAGE
INTI	RODUCTION	1
1.0	VEHICLE USAGE BY TIME	1
2.0	BUS AND HOV TRAVEL TIMES	3
3.0	REVENUES	4
4.0	INCIDENTS	5
5.0	ENFORCEMENT	6
6.0	OPERATIONAL ISSUES	6
7.0	ADDITIONAL INFORMATION	6
ATT	ACHMENTS	
	<u>TABLES</u>	
JUL	Y 2006 TRAFFIC DATA SUMMARY	1
BUS	ES EXCEEDING THE 8 MINUTE, 45 SECOND TRAVEL TIME	4
COL	ORADO STATE PATROL MANUAL CITATIONS	6
	<u>FIGURES</u>	
JUL	Y 2006 PEAK PERIOD TRAFFIC (AM INBOUND)	2
JUL	Y 2006 PEAK PERIOD TRAFFIC (PM OUTBOUND)	3
BUS	TRAVEL TIME PERFORMANCE	4
FIRS	ST YEAR MONTHLY ESTIMATED REVENUE VS. ACTUAL	5

#### **INTRODUCTION**

July marks the second month of the I-25 Express Lanes operation. During this month we have seen an increase in the number of people using the Express Lanes. In July 262,588 vehicles used the facility resulting in an increase of almost 60,000 cars in one month. There was a 46% increase in the number of toll paying transponders that were read at the gantry (21,551 in June to 31,467 in July). These numbers do not represent any unreconciled readings that eventually are converted to tolls. There has also been an increase in HOV lane use, (approximately 50,000 more vehicles).

Monthly information in this report includes:

- Vehicle Usage
- HOV Vs. Express Toll Lane Vehicle counts
- Bus Travel times
- Revenues
- Incidents (that might impact operations or revenues)

#### 1.0 VEHICLE USAGE BY TIME

The following is a summary of July's overall traffic data (segregated by HOV Lane and Tolled Express Lane). These include weekend and non-peak traffic.

July 2006 Traffic Data Summary				
	Express	HOV	Total	
Total Monthly Traffic	31,467	221,918	262,588	
Maximum Daily Traffic	1,536	9,201	10,833	
Average Weekday Traffic	1,153	7,996	9,753	
Average Weekday AM Peak Hr Traffic	668	2,474	3,142	
Average Weekday PM Peak Hr Traffic	804	3,383	4,187	
Monthly Unreconciled	NA	NA	9,203	

Toll violations are again higher than expected for the month of July and still may be due to people being unfamiliar with this operation. Citations are now being mailed out and E-470 is collecting and/or resolving the tolls, fees and violations.

"Violations" are recorded at the time of an antennae reading, whether correct or incorrect, at the gantry. These may not be actual toll violations. After time (as much as 60 days), the majority are converted to legitimate transactions. Examples include: a "no read" transponder (dead battery, etc.), information such as a credit card not updated, etc.

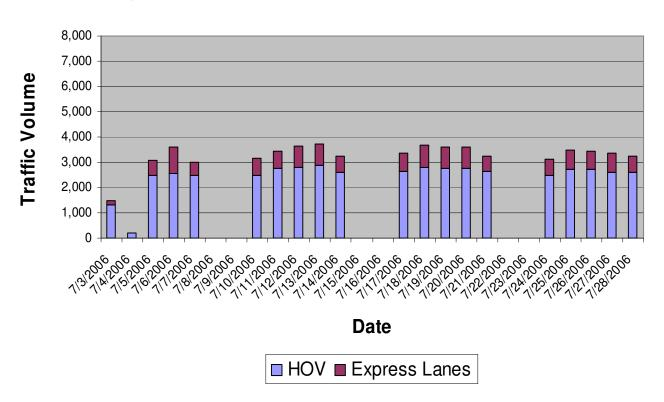
## CAUTION: Postings are only a "snapshot". It takes several months to establish real data and trends

Regardless, violations in the morning (inbound) are considerably less than in the afternoon (outbound). In fact, approximately 80% of the violations occur in the outbound direction. This can be attributed to:

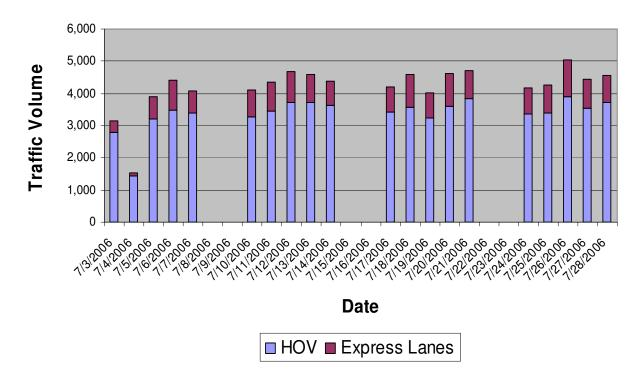
- Law enforcement is present a greater percentage of the time
- Outbound traffic from noon to midnight shows greater disregard for lane designation, particularly in non-peak periods when law enforcement is not present.
- A direct correlation between officer presence and behavior has been observed (if SOVs do not see an officer, some will change lanes at the last minute to avoid paying a toll).

Below is an illustration of Express Lane Vehicle Usage. These data are based on raw data (not reconciled, as noted above).

### July 2006 Peak Period Traffic (AM - Inbound)



### July 2006 Peak Period Traffic (PM - Outbound)



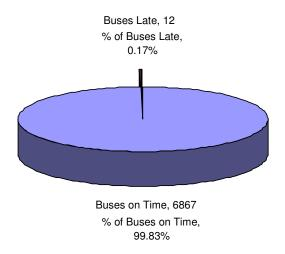
#### 2.0 BUS AND HOV TRAVEL TIMES

The IGA between CDOT and RTD prescribes triggers to determine if there is any degradation to travel times for buses and carpools. These are:

- Exceeding travel time for more than one bus in an hour (provided the excess was not due to a stall, crash and closure of the lane or special event).
- Exceeding the travel time for more than one day per week for three weeks in a row.
- Predictable patterns.

Of the 6867 buses that used the facility in the month of July, there were 12 this that did not meet the travel time. Most were off by less than 1 minute. There are 327 buses per workday or 6,867 buses for the month. There does not seem to be any pattern of bus travel time degradation. Automobile speeds are averaging between 55 and 60 mph, indicating a high level of service for both lanes.

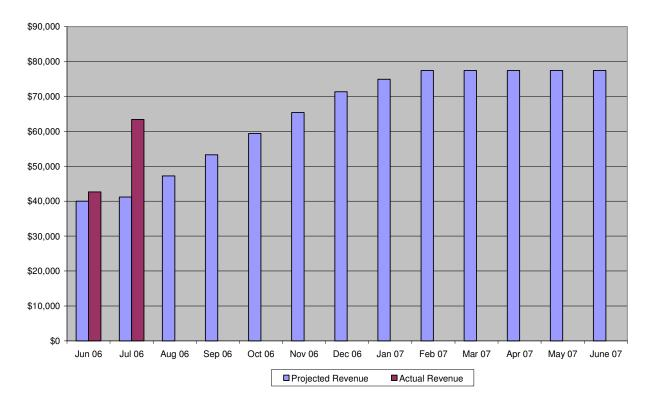
#### **BUS TRAVEL TIME PERFORMANCE**



#### 3.0 REVENUES

The annual fiscal year 2007 revenue projection was approximately \$800,000. This assumed approximately 60% of the average monthly projection would be achieved in the first month, (approximately \$40,000 for the months of June and July). This amount was assumed to "ramp up" over time. The figure below shows the projected vs. actual revenue to date. Revenues do not include any monies that have been collected for citations (tolls, fees, and fines). Actual toll revenue collected for the month of June was over \$43,000 and for the month of July, toll revenues exceeded \$63,000.

#### First Year Monthly Estimated Revenue vs. Actual



#### 4.0 INCIDENTS

On July 18<sup>th</sup> there was an accident in the southbound general purpose lanes that required the Express Lanes to be closed. Generally such an accident should not impact the lanes but in this case a semi crushed a vehicle against and partially over the barrier separating the general purpose and Express Lanes. It was necessary to close the lanes for approximately one hour and fifteen minutes in order to safely access and remove the vehicles. The incident occurred during the afternoon operations and the lanes were open to traffic before 4:00 PM.

As a result of this incident it was discovered that all involved were aware of the procedures for Express Lanes usage for incidents on the main line. Therefore, additional training was provided to law enforcement as well as providing additional <u>TRAFFIC INCIDENT MANAGEMENT RESPONSE MANUALS</u> to the agencies involved.

#### 5.0 ENFORCEMENT

The following report has been provided by the Colorado State Patrol: During July there were 152 vehicles stopped by the officers. There were 20 toll and 23 HOV citations issued. In addition there were 24 Hazardous Citations, 7 seatbelt and 19 'other' citations plus one arrest.

#### MANUAL CITATIONS

Month	Total	Toll	HOV	Hazardous	Seatbelt	All Other	Arrests
	Vehicles	Violation	Violation	Citations	Citations	Citations	
	Stopped	Citations	Citations				
June	320	43	59	22	5	7	1
July	152	20	26	24	7	19	1

#### 6.0 OPERATIONAL ISSUES

At 2:00 PM on July 10<sup>th</sup> all communication was lost to all of the gates and signs on the Express Lanes and the CDOT network. CTMC was notified and their personnel began looking into the problem. The ultimate source of the problem had to do with a firewall modification that CDOT was working on.

This incident showed a weakness in the system that is in the process of being addressed. Equipment is being purchased that will allow the Express Lanes to be isolated from the overall CDOT computer network so that it can operate independently from a domain controller. This will allow the system to operate in the event of a failure elsewhere in the CDOT computer system.

#### 7.0 ADDITIONAL INFORMATION

From January to May of 2006, EXpressToll issued an average of 4,395 transponders a month. In June 2006, they issued 7,478 transponders and July 2006, 5,076 transponders.

# **PEAK PERIOD TRAFFIC**

		Morning Rush Hour					
		Total Ru	sh Hour	Avg Pe	r Hour	Max	Hr
		EX		EX		EX	
1	Weekday	Lanes	HOV	Lanes	HOV	Lanes	HOV
	Monday	158	1,332	40	333	66	489
Week of	Tuesday	11	192	3	48	4	98
July 3 - 7	Wednesday	594	2,490	149	623	217	924
July 3 - 1	Thursday	1,014	2,574	1,014	2,574	416	985
	Friday	536	2,465	134	616	204	929
	Monday	671	2493	168	623	291	1,016
Week of	Tuesday	662	2,776	166	694	251	1,070
	Wednesday	813	2,808	203	702	325	1,059
July 10 - 14	Thursday	825	2,882	206	721	407	1,121
	Friday	632	2,604	158	651	251	999
	Monday	713	2,637	178	659	280	1,025
Week of	Tuesday	879	2,801	220	700	351	1,086
	Wednesday	843	2,769	211	692	348	1,095
July 17 - 21	Thursday	832	2,769	208	692	332	1,066
	Friday	609	2,644	152	661	245	1,039
	Monday	647	2,467	162	617	199	848
Week of	Tuesday	742	2,734	186	684	308	1,061
	Wednesday	728	2,707	182	677	283	1,010
July 24 - 28	Thursday	754	2,613	189	653	299	1,019
	Friday	639	2,606	160	652	248	987
	Monday	723	2,591	181	648	297	1,025
July 31,	Tuesday						
	Wednesday						
2006	Thursday						
	Friday						

## **PEAK PERIOD TRAFFIC**

		Afternoon Rush Hour					
		Total Ru	sh Hour	Avg Pe	r Hour	Max	( Hr
		EX		EX		EX	
-	Weekday	Lanes	HOV	Lanes	HOV	Lanes	HOV
	Monday	358	2,778	90	695	115	841
Week of	Tuesday	86	1,455	22	364	29	427
July 3 - 7	Wednesday	671	3,216	168	804	240	1,070
	Thursday	914	3,493	229	873	387	1,236
	Friday	705	3,381	176	845	232	1,079
	Monday	843	3,270	211	818	369	1,147
Week of	Tuesday	889	3,452	222	863	419	1,229
	Wednesday	946	3,721	237	930	345	1,254
July 10 - 14	Thursday	874	3,713	219	928	360	1,270
	Friday	748	3,644	187	911	240	1,102
	Monday	769	3,431	192	858	325	1,204
Week of	Tuesday	1,009	3,570	252	893	321	1,125
	Wednesday	804	3,230	201	808	340	1,237
July 17 - 21	Thursday	1,031	3,589	258	897	422	1,300
	Friday	848	3,853	212	963	283	1,231
	Monday	797	3,361	199	840	342	1,155
Week of	Tuesday	873	3,402	218	851	360	1,190
	Wednesday	1,152	3,896	288	974	479	1,251
July 24 - 28	Thursday	889	3,538	222	885	325	1,203
	Friday	841	3,731	210	933	889	3,538
	Monday	845	3,321	211	830	211	830
July 31,	Tuesday						
• •	Wednesday						
2006	Thursday						
	Friday		_				

# **PEAK PERIOD TRAFFIC**

Weel	c of July	3 - 7	
Monday	EX Lanes	<u>HOV</u>	<u>Total</u>
06:00 - 07:00	39	331	370
07:00 - 08:00	66	489	555
08:00 - 09:00	35	312	347
09:00 - 10:00	18	200	218
Total	158	1,332	1,490
15:00 - 16:00	63	631	694
16:00 - 17:00	115	763	878
17:00 - 18:00	112	841	953
18:00 - 19:00	68	543	611
Total	358	2,778	3,136
Tuesday	EX Lanes	<u>HOV</u>	<u>Total</u>
06:00 - 07:00	1	13	14
07:00 - 08:00	2	24	26
08:00 - 09:00	4	57	61
09:00 - 10:00	4	98	102
Total	11	192	203
15:00 - 16:00	29	360	389
16:00 - 17:00	17	427	444
17:00 - 18:00	21	368	389
18:00 - 19:00	19	300	319
Total	86	1,455	1,541
	TV Lance	HOV	Total
Wednesday	EX Lanes	HOV	<u>Total</u>
06:00 - 07:00	170	691	861
07:00 - 08:00	217	924	1,141
08:00 - 09:00	134	540	674
09:00 - 10:00	73	335	408
Total	594	2,490	3,084
15:00 - 16:00	91	597	688
16:00 - 17:00	234	1030	1,264
17:00 - 18:00	0.40		
	240	1070	1,310
18:00 - 19:00	106	1070 519	1,310 625
		1070	1,310
18:00 - 19:00 Total	106 <b>671</b>	1070 519 <b>3,216</b>	1,310 625 3,887
18:00 - 19:00 <b>Total Thursday</b>	106 <b>671</b> <b>EX Lanes</b>	1070 519 <b>3,216</b> <u>HOV</u>	1,310 625 <b>3,887</b> <u>Total</u>
18:00 - 19:00 <b>Total Thursday</b> 06:00 - 07:00	106 671 <u>EX Lanes</u> 164	1070 519 <b>3,216</b> <u>HOV</u> 729	1,310 625 <b>3,887</b> <u>Total</u> 999
18:00 - 19:00 <b>Total Thursday</b> 06:00 - 07:00 07:00 - 08:00	106 671 EX Lanes 164 249	1070 519 <b>3,216</b> HOV 729 985	1,310 625 <b>3,887</b> <u>Total</u> 999 1,401
18:00 - 19:00  Total  Thursday 06:00 - 07:00 07:00 - 08:00 08:00 - 09:00	106 671 EX Lanes 164 249 135	1070 519 <b>3,216</b> <u>HOV</u> 729 985 583	1,310 625 3,887 <u>Total</u> 999 1,401 821
18:00 - 19:00 Total Thursday 06:00 - 07:00 07:00 - 08:00 08:00 - 09:00 09:00 - 10:00	106 671 EX Lanes 164 249 135 51	1070 519 <b>3,216</b> HOV 729 985 583 277	1,310 625 3,887 Total 999 1,401 821 367
18:00 - 19:00  Total  Thursday  06:00 - 07:00  07:00 - 08:00  08:00 - 09:00  09:00 - 10:00  Total	106 671 EX Lanes 164 249 135 51 1,014	1070 519 <b>3,216</b> HOV 729 985 583 277 2,574	1,310 625 3,887 <u>Total</u> 999 1,401 821 367 3,588
18:00 - 19:00  Total  Thursday  06:00 - 07:00  07:00 - 08:00  08:00 - 09:00  09:00 - 10:00  Total  15:00 - 16:00	106 671 EX Lanes 164 249 135 51 1,014 133	1070 519 <b>3,216</b> HOV 729 985 583 277 2,574 671	1,310 625 3,887 Total 999 1,401 821 367 3,588 804
18:00 - 19:00  Total  Thursday 06:00 - 07:00 07:00 - 08:00 08:00 - 09:00 09:00 - 10:00  Total 15:00 - 16:00 16:00 - 17:00	106 671 EX Lanes 164 249 135 51 1,014 133 278	1070 519 <b>3,216</b> HOV 729 985 583 277 2,574 671 996	1,310 625 3,887 Total 999 1,401 821 367 3,588 804 1,274
18:00 - 19:00  Total  Thursday  06:00 - 07:00  07:00 - 08:00  08:00 - 09:00  09:00 - 10:00  Total  15:00 - 16:00	106 671 EX Lanes 164 249 135 51 1,014 133	1070 519 <b>3,216</b> HOV 729 985 583 277 2,574 671	1,310 625 3,887 Total 999 1,401 821 367 3,588 804

Friday	EX Lanes	<u>HOV</u>	<u>Total</u>
06:00 - 07:00	142	729	871
07:00 - 08:00	204	929	1,133
08:00 - 09:00	134	533	667
09:00 - 10:00	56	274	330
Total	536	2,465	3,001
15:00 - 16:00	161	735	896
16:00 - 17:00	232	1079	1,311
17:00 - 18:00	213	997	1,210
18:00 - 19:00	99	570	669
Total	705	3,381	4,086

### Week of July 10 - 14

vveek	oi July	10 - 14	
Monday	EX Lanes	HOV	<u>Total</u>
06:00 - 07:00	189	672	861
07:00 - 08:00	291	1,016	1,307
08:00 - 09:00	136	558	694
09:00 - 10:00	55	247	302
Total	671	2,493	3,164
15:00 - 16:00	139	609	748
16:00 - 17:00	249	992	1,241
17:00 - 18:00	369	1,147	1,516
18:00 - 19:00	86	522	608
Total	843	3,270	4,113
Tuesday	EX Lanes	HOV	<u>Total</u>
06:00 - 07:00	170	784	954
07:00 - 08:00	251	1,070	1,321
08:00 - 09:00	180	649	829
09:00 - 10:00	61	273	334
Total	662	2,776	3,438
15:00 - 16:00	104	616	720
16:00 - 17:00	234	1,049	1,283
17:00 - 18:00	419	1,229	1,648
18:00 - 19:00	132	558	690
Total	889	3,452	4,341
Wednesday	EX Lanes	<u>HOV</u>	<u>Total</u>
06:00 - 07:00	201	809	1,010
07:00 - 08:00	325	1,059	1,384
08:00 - 09:00	228	654	882
09:00 - 10:00	59	286	345
Total	813	2,808	3,621
15:00 - 16:00	120	696	816
16:00 - 17:00	262	1,049	1,311
17:00 - 18:00	345	1,254	1,599
18:00 - 19:00	219	722	941
Total	946	3,721	4,667

Th	EVIanos	HOV	Total
Thursday	EX Lanes	HOV	<u>Total</u>
06:00 - 07:00	174	789	963
07:00 - 08:00	407	1,121	1,528
08:00 - 09:00	189	662	851
09:00 - 10:00	55	310	365
Total	825	2,882	3,707
15:00 - 16:00	144	727	871
16:00 - 17:00	241	1,095	1,336
17:00 - 18:00	360	1,270	1,630
18:00 - 19:00	129	621	750
Total	874	3,713	4,587
Friday	EX Lanes	<u>HOV</u>	<u>Total</u>
06:00 - 07:00	181	713	894
07:00 - 08:00	251	999	1,250
08:00 - 09:00	155	599	754
09:00 - 10:00	45	293	338
Total	632	2,604	3,236
15:00 - 16:00	172	845	1,017
16:00 - 17:00	240	1,102	1,342
17:00 - 18:00	234	1,012	1,246
18:00 - 19:00	102	685	787
Total	748	3,644	4,392
Iotai	170	0,044	7,002
Total	7 40	0,044	4,002
		,	4,032
	of July 1	7 - 21	
		,	<u>Total</u>
Week	of July 1	7 - 21	
Week	of July 1	17 - 21 HOV	<u>Total</u>
Week Monday 06:00 - 07:00	of July 1 EX Lanes	17 - 21 <u>HOV</u> 717	<u>Total</u> 906
Week Monday 06:00 - 07:00 07:00 - 08:00	Of July 1 EX Lanes 189 280	717 - 21 HOV 717 1,025	<u>Total</u> 906 1,305
Week Monday 06:00 - 07:00 07:00 - 08:00 08:00 - 09:00	Of July 1 EX Lanes 189 280 189	717 1,025 624	Total 906 1,305 813
Week  Monday  06:00 - 07:00  07:00 - 08:00  08:00 - 09:00  09:00 - 10:00	Of July 1 EX Lanes 189 280 189 55	717 1,025 624 271	Total 906 1,305 813 326
Week  Monday  06:00 - 07:00  07:00 - 08:00  08:00 - 09:00  09:00 - 10:00  Total	Of July 1 <u>EX Lanes</u> 189 280 189 55 <b>713</b>	717 - 21 HOV 717 1,025 624 271 2,637	Total 906 1,305 813 326 3,350
Week  Monday  06:00 - 07:00  07:00 - 08:00  08:00 - 09:00  09:00 - 10:00  Total  15:00 - 16:00	Of July 1 EX Lanes 189 280 189 55 713	7 - 21 <u>HOV</u> 717 1,025 624 271 <b>2,637</b> 641	Total 906 1,305 813 326 3,350 758
Week  Monday  06:00 - 07:00  07:00 - 08:00  08:00 - 09:00  09:00 - 10:00  Total  15:00 - 16:00  16:00 - 17:00	Of July 1  EX Lanes  189 280 189 55 713 117 225	717 1,025 624 271 2,637 641 1,078	Total 906 1,305 813 326 3,350 758 1,303
Week  Monday  06:00 - 07:00  07:00 - 08:00  08:00 - 09:00  09:00 - 10:00  Total  15:00 - 16:00  16:00 - 17:00  17:00 - 18:00	Of July 1  EX Lanes  189 280 189 55 713 117 225 325	717 1,025 624 271 2,637 641 1,078 1,204	Total  906 1,305 813 326 3,350 758 1,303 1,529
Week  Monday  06:00 - 07:00  07:00 - 08:00  08:00 - 09:00  09:00 - 10:00  Total  15:00 - 16:00  16:00 - 17:00  17:00 - 18:00  18:00 - 19:00	Of July 1 EX Lanes 189 280 189 55 713 117 225 325 102	717 1,025 624 271 2,637 641 1,078 1,204 508	Total 906 1,305 813 326 3,350 758 1,303 1,529 610
Week  Monday  06:00 - 07:00  07:00 - 08:00  08:00 - 09:00  09:00 - 10:00  Total  15:00 - 16:00  16:00 - 17:00  17:00 - 18:00  18:00 - 19:00	Of July 1 EX Lanes 189 280 189 55 713 117 225 325 102	717 1,025 624 271 2,637 641 1,078 1,204 508	Total 906 1,305 813 326 3,350 758 1,303 1,529 610
Week  Monday  06:00 - 07:00  07:00 - 08:00  08:00 - 09:00  09:00 - 10:00  Total  15:00 - 16:00  16:00 - 17:00  17:00 - 18:00  18:00 - 19:00  Total	Of July 1  EX Lanes  189 280 189 55 713 117 225 325 102 769	717 1,025 624 271 2,637 641 1,078 1,204 508 3,431	Total 906 1,305 813 326 3,350 758 1,303 1,529 610 4,200
Week  Monday  06:00 - 07:00  07:00 - 08:00  08:00 - 09:00  09:00 - 10:00  Total  15:00 - 16:00  16:00 - 17:00  17:00 - 18:00  18:00 - 19:00  Total  Tuesday	Of July 1  EX Lanes  189 280 189 55 713 117 225 325 102 769  EX Lanes	717 1,025 624 271 2,637 641 1,078 1,204 508 3,431	Total  906 1,305 813 326 3,350 758 1,303 1,529 610 4,200  Total
Week  Monday  06:00 - 07:00  07:00 - 08:00  08:00 - 09:00  09:00 - 10:00  Total  15:00 - 16:00  16:00 - 17:00  17:00 - 18:00  18:00 - 19:00  Total  Tuesday  06:00 - 07:00	Of July 1 EX Lanes  189 280 189 55 713 117 225 325 102 769  EX Lanes 211	717 1,025 624 271 2,637 641 1,078 1,204 508 3,431 HOV 781	Total 906 1,305 813 326 3,350 758 1,303 1,529 610 4,200 Total 992
Week  Monday  06:00 - 07:00  07:00 - 08:00  08:00 - 09:00  09:00 - 10:00  Total  15:00 - 16:00  16:00 - 17:00  17:00 - 18:00  18:00 - 19:00  Total  Tuesday  06:00 - 07:00  07:00 - 08:00	Of July 1  EX Lanes  189 280 189 55 713 117 225 325 102 769  EX Lanes 211 351	717 1,025 624 271 2,637 641 1,078 1,204 508 3,431 HOV 781 1,086	Total 906 1,305 813 326 3,350 758 1,303 1,529 610 4,200 Total 992 1,437
Week  Monday  06:00 - 07:00  07:00 - 08:00  08:00 - 09:00  09:00 - 10:00  Total  15:00 - 16:00  16:00 - 17:00  17:00 - 18:00  18:00 - 19:00  Total  Tuesday  06:00 - 07:00  07:00 - 08:00  08:00 - 09:00	Of July 1  EX Lanes  189 280 189 55 713 117 225 325 102 769  EX Lanes 211 351 257	17 - 21 HOV 717 1,025 624 271 2,637 641 1,078 1,204 508 3,431 HOV 781 1,086 653	Total 906 1,305 813 326 3,350 758 1,303 1,529 610 4,200  Total 992 1,437 910
Week  Monday  06:00 - 07:00  07:00 - 08:00  08:00 - 09:00  09:00 - 10:00  Total  15:00 - 16:00  16:00 - 17:00  17:00 - 18:00  18:00 - 19:00  Total  Tuesday  06:00 - 07:00  07:00 - 08:00  08:00 - 09:00  09:00 - 10:00	Of July 1  EX Lanes  189 280 189 55 713 117 225 325 102 769  EX Lanes  211 351 257 60	717 1,025 624 271 2,637 641 1,078 1,204 508 3,431 HOV 781 1,086 653 281	Total 906 1,305 813 326 3,350 758 1,303 1,529 610 4,200  Total 992 1,437 910 341

296

321

174

1,009

1,125

1,089

3,570

633

1,421

1,410

4,579

807

16:00 - 17:00

17:00 - 18:00

18:00 - 19:00

Total

Wednesday	EX Lanes	HOV	<u>Total</u>
06:00 - 07:00	218	756	974
07:00 - 08:00	348	1,095	1,443
08:00 - 09:00	182	564	746
09:00 - 10:00	95	354	449
Total	843	2,769	3,612
15:00 - 16:00	137	687	824
16:00 - 17:00	296	1,056	1,352
17:00 - 18:00	340	1,237	1,577
18:00 - 19:00	31	250	281
Total	804	3,230	4,034
Thursday	EX Lanes	HOV	<u>Total</u>
06:00 - 07:00	208	758	966
07:00 - 08:00	332	1,066	1,398
08:00 - 09:00	227	632	859
09:00 - 10:00	65	313	378
Total	832	2,769	3,601
15:00 - 16:00	136	620	756
16:00 - 17:00	306	1,007	1,313
17:00 - 18:00	422	1,300	1,722
18:00 - 19:00	167	662	829
Total	1,031	3,589	4,620
Friday	EX Lanes	<u>HOV</u>	<u>Total</u>
06:00 - 07:00	167	716	883
07:00 - 08:00	245	1,039	1,284
08:00 - 09:00	150	579	729
09:00 - 10:00	47	310	357
Total	609	2,644	3,253
15:00 - 16:00	180	885	1,065
16:00 - 17:00	261	1,071	1,332
17:00 - 18:00	283	1,231	1,514
18:00 - 19:00	124	666	790
Total	848	3,853	4,701

### Week of July 24 - 28

	,		
Monday	EX Lanes	HOV	<u>Total</u>
06:00 - 07:00	190	745	935
07:00 - 08:00	199	848	1,047
08:00 - 09:00	168	593	761
09:00 - 10:00	90	281	371
Total	647	2,467	3,114
15:00 - 16:00	110	640	750
16:00 - 17:00	237	990	1,227
17:00 - 18:00	342	1,155	1,497
18:00 - 19:00	108	576	684
Total	797	3,361	4,158

Tuesday	EX Lanes	HOV	<u>Total</u>
06:00 - 07:00	198	803	1,001
07:00 - 08:00	308	1,061	1,369
08:00 - 09:00	174	610	784
09:00 - 10:00	62	260	322
Total	742	2,734	3,476
15:00 - 16:00	107	604	711
16:00 - 17:00	272	1,005	1,277
17:00 - 18:00	360	1,190	1,550
18:00 - 19:00	134	603	737
Total	873	3,402	4,275
Wednesday	EX Lanes	<u>HOV</u>	<u>Total</u>
06:00 - 07:00	195	769	964
07:00 - 08:00	283	1,010	1,293
08:00 - 09:00	194	620	814
09:00 - 10:00	56	308	364
Total	728	2,707	3,435
15:00 - 16:00	135	724	859
16:00 - 17:00	325	1,198	1,523
17:00 - 18:00	479	1,251	1,730
18:00 - 19:00	213	723	936
Total	1,152	3,896	5,048
Thursday	EX Lanes	HOV	Total
<b>Thursday</b>	EX Lanes	<u>HOV</u>	Total
06:00 - 07:00	207	709	916
06:00 - 07:00 07:00 - 08:00	207 299	709 1,019	916 1,318
06:00 - 07:00 07:00 - 08:00 08:00 - 09:00	207 299 176	709 1,019 599	916 1,318 775
06:00 - 07:00 07:00 - 08:00 08:00 - 09:00 09:00 - 10:00	207 299 176 72	709 1,019 599 286	916 1,318 775 358
06:00 - 07:00 07:00 - 08:00 08:00 - 09:00 09:00 - 10:00 <b>Total</b>	207 299 176 72 <b>754</b>	709 1,019 599 286 <b>2,613</b>	916 1,318 775 358 <b>3,367</b>
06:00 - 07:00 07:00 - 08:00 08:00 - 09:00 09:00 - 10:00 <b>Total</b> 15:00 - 16:00	207 299 176 72 <b>754</b> 145	709 1,019 599 286 <b>2,613</b> 678	916 1,318 775 358 <b>3,367</b> 823
06:00 - 07:00 07:00 - 08:00 08:00 - 09:00 09:00 - 10:00 <b>Total</b> 15:00 - 16:00 16:00 - 17:00	207 299 176 72 <b>754</b> 145 280	709 1,019 599 286 <b>2,613</b> 678 1,031	916 1,318 775 358 <b>3,367</b> 823 1,311
06:00 - 07:00 07:00 - 08:00 08:00 - 09:00 09:00 - 10:00 <b>Total</b> 15:00 - 16:00 16:00 - 17:00 17:00 - 18:00	207 299 176 72 <b>754</b> 145 280 325	709 1,019 599 286 <b>2,613</b> 678 1,031 1,203	916 1,318 775 358 <b>3,367</b> 823 1,311 1,528
06:00 - 07:00 07:00 - 08:00 08:00 - 09:00 09:00 - 10:00 <b>Total</b> 15:00 - 16:00 16:00 - 17:00 17:00 - 18:00 18:00 - 19:00	207 299 176 72 <b>754</b> 145 280 325 139	709 1,019 599 286 <b>2,613</b> 678 1,031 1,203 626	916 1,318 775 358 <b>3,367</b> 823 1,311 1,528 765
06:00 - 07:00 07:00 - 08:00 08:00 - 09:00 09:00 - 10:00 <b>Total</b> 15:00 - 16:00 16:00 - 17:00 17:00 - 18:00	207 299 176 72 <b>754</b> 145 280 325	709 1,019 599 286 <b>2,613</b> 678 1,031 1,203	916 1,318 775 358 <b>3,367</b> 823 1,311 1,528
06:00 - 07:00 07:00 - 08:00 08:00 - 09:00 09:00 - 10:00 <b>Total</b> 15:00 - 16:00 16:00 - 17:00 17:00 - 18:00 18:00 - 19:00	207 299 176 72 <b>754</b> 145 280 325 139	709 1,019 599 286 <b>2,613</b> 678 1,031 1,203 626	916 1,318 775 358 <b>3,367</b> 823 1,311 1,528 765
06:00 - 07:00 07:00 - 08:00 08:00 - 09:00 09:00 - 10:00 <b>Total</b> 15:00 - 16:00 16:00 - 17:00 17:00 - 18:00 18:00 - 19:00 <b>Total</b>	207 299 176 72 <b>754</b> 145 280 325 139 <b>889</b>	709 1,019 599 286 2,613 678 1,031 1,203 626 3,538	916 1,318 775 358 3,367 823 1,311 1,528 765 4,427
06:00 - 07:00 07:00 - 08:00 08:00 - 09:00 09:00 - 10:00 <b>Total</b> 15:00 - 16:00 16:00 - 17:00 17:00 - 18:00 18:00 - 19:00 <b>Total</b>	207 299 176 72 <b>754</b> 145 280 325 139 <b>889</b>	709 1,019 599 286 2,613 678 1,031 1,203 626 3,538	916 1,318 775 358 3,367 823 1,311 1,528 765 4,427
06:00 - 07:00 07:00 - 08:00 08:00 - 09:00 09:00 - 10:00 <b>Total</b> 15:00 - 16:00 16:00 - 17:00 17:00 - 18:00 18:00 - 19:00 <b>Total</b>	207 299 176 72 <b>754</b> 145 280 325 139 <b>889</b> <b>EX Lanes</b>	709 1,019 599 286 2,613 678 1,031 1,203 626 3,538  HOV 707	916 1,318 775 358 3,367 823 1,311 1,528 765 4,427  Total 896
06:00 - 07:00 07:00 - 08:00 08:00 - 09:00 09:00 - 10:00 <b>Total</b> 15:00 - 16:00 16:00 - 17:00 17:00 - 18:00 18:00 - 19:00 <b>Total</b> <b>Friday</b> 06:00 - 07:00 07:00 - 08:00	207 299 176 72 754 145 280 325 139 889  EX Lanes 189 248	709 1,019 599 286 2,613 678 1,031 1,203 626 3,538  HOV 707 987	916 1,318 775 358 3,367 823 1,311 1,528 765 4,427  Total 896 1,235
06:00 - 07:00 07:00 - 08:00 08:00 - 09:00 09:00 - 10:00  Total 15:00 - 16:00 17:00 - 18:00 18:00 - 19:00  Total  Friday 06:00 - 07:00 07:00 - 08:00 08:00 - 09:00	207 299 176 72 754 145 280 325 139 889  EX Lanes 189 248 138	709 1,019 599 286 2,613 678 1,031 1,203 626 3,538  HOV 707 987 589	916 1,318 775 358 3,367 823 1,311 1,528 765 4,427  Total 896 1,235 727
06:00 - 07:00 07:00 - 08:00 08:00 - 09:00 09:00 - 10:00  Total 15:00 - 16:00 16:00 - 17:00 17:00 - 18:00 18:00 - 19:00  Total  Friday 06:00 - 07:00 07:00 - 08:00 08:00 - 09:00 09:00 - 10:00	207 299 176 72 754 145 280 325 139 889 EX Lanes 189 248 138 64	709 1,019 599 286 2,613 678 1,031 1,203 626 3,538  HOV 707 987 589 323	916 1,318 775 358 3,367 823 1,311 1,528 765 4,427  Total 896 1,235 727 387
06:00 - 07:00 07:00 - 08:00 08:00 - 09:00 09:00 - 10:00  Total 15:00 - 16:00 16:00 - 17:00 17:00 - 18:00 18:00 - 19:00  Total  Friday 06:00 - 07:00 07:00 - 08:00 08:00 - 09:00 09:00 - 10:00  Total	207 299 176 72 754 145 280 325 139 889  EX Lanes 189 248 138 64 639	709 1,019 599 286 2,613 678 1,031 1,203 626 3,538  HOV 707 987 589 323 2,606	916 1,318 775 358 3,367 823 1,311 1,528 765 4,427  Total 896 1,235 727 387 3,245
06:00 - 07:00 07:00 - 08:00 08:00 - 09:00 09:00 - 10:00  Total 15:00 - 16:00 17:00 - 18:00 18:00 - 19:00  Total  Friday 06:00 - 07:00 07:00 - 08:00 08:00 - 09:00 09:00 - 10:00  Total  15:00 - 16:00	207 299 176 72 754 145 280 325 139 889  EX Lanes 189 248 138 64 639	709 1,019 599 286 2,613 678 1,031 1,203 626 3,538  HOV 707 987 589 323 2,606 864	916 1,318 775 358 3,367 823 1,311 1,528 765 4,427  Total 896 1,235 727 387 3,245 1,041
06:00 - 07:00 07:00 - 08:00 08:00 - 09:00 09:00 - 10:00  Total 15:00 - 16:00 17:00 - 18:00 18:00 - 19:00  Total  Friday 06:00 - 07:00 07:00 - 08:00 08:00 - 09:00 09:00 - 10:00  Total  15:00 - 16:00 16:00 - 17:00	207 299 176 72 754 145 280 325 139 889 EX Lanes 189 248 138 64 639 177 257	709 1,019 599 286 2,613 678 1,031 1,203 626 3,538  HOV 707 987 589 323 2,606 864 1,079	916 1,318 775 358 3,367 823 1,311 1,528 765 4,427  Total 896 1,235 727 387 3,245 1,041 1,336

July 31, 2006				
Monday	EX Lanes	HOV	<u>Total</u>	
06:00 - 07:00	192	758	950	
07:00 - 08:00	297	1,025	1,322	
08:00 - 09:00	184	554	738	
09:00 - 10:00	50	254	304	
Total	723	2,591	3,314	
15:00 - 16:00	108	636	744	
16:00 - 17:00	256	1,059	1,315	
17:00 - 18:00	372	1,146	1,518	
18:00 - 19:00	109	480	589	
Total	845	3,321	4,166	

