Twin Tunnels Design/Construction Technical Team Meeting #5

July 12, 2012 9:00AM – 12:00PM CDOT 425 Corporate Circle Golden, Colorado





Agenda

- **1.** Introductions
- 2. Other Corridor Project Updates
- 3. Follow-up:
 - Impacts to Traffic MOT update
 - I-70 Retaining Wall Aesthetics median shift
- **4.** Develop initial performance measures:
 - CR 314 Frontage Road Wall Fascia
- 5. Next Steps
 - Any new items for enhancement list

Step 1 Define Desired Outcomes and Actions

Step 2 Endorse the Process

Step 3 Establish Criteria

Step 4 Develop Alternatives and Options

Step 5 Evaluate, Select, and Refine Alternatives and Options


Step 6 Finalize Documentation and Evaluation Process





Other Corridor Project Updates

- Frontage Road
- Twin Tunnels EA
- Westbound Tunnel Repairs
- CDOT Rockfall Program
- Master I-70 Schedule
- Trailhead Improvements
- AGS Study









Core Values

- Safety
- Mobility
- Gateway
- Wildlife
- The Creek

- Destination
- History
- Constructability
- Inclusivity
- Schedule









TWIN TUNNELS WIDENING ISSUES FOR TECHNICAL TEAM PRELIMINARY SCHEDULE

July 10, 2012	2012								-		-			- 1		2013 JAN		FEB 2ND 4TH WEEK		MAR 2ND 4TH WEEK		APRIL 2ND 4TH WEEK		MAY 2ND 4TH WEEK
ISSUES	MAY 2ND 4TH WEEK		JUNE		JULY		AUG		SEPT		OCT		NOV		DEC									
															2ND 4TH 2									
			WEEK		WEEK		WEEK		WEEK		WEEK		WEEK	2	WEEK		EEK							
NOISE/ VIBRATION	_	*	-	-	-	-	-	-			-	-		-		-	-	-		-		-	-	
TUNNEL LINING	-					*	0	1					3					1					e - 1	
			-											- 6				-		_				
RETAINING WALL RAILING	-	*	-	-		-	_	-		-	_			-	_	_	-					-		
IMPACTS TO TRAFFIC	-	*	•		•	1	0		0															
I-70 RETAINING WALL AESTHETICS			*	0	0			-						+	_	-			-					
			T																					
BRIDGE AESTHETICS		I		*		0	0																i i	
NEPA ANALYSIS OF CONSTRUCTION METHODS	-	*	•								_			-			-		_			-		-
													1											
ROCKFALL STRUCTURES	-	-	*	•	<u> </u>	·	-	-	-	-		-		-			-	-		-		-	-	-
SIGNING			-			1	茶	•						- C				-						
																							0	
ADAPTIVE MITIGATION	-	-	-	-	<u> </u>	-	茶	_		•			•	-	_		-					0		
PUBLIC INFORMATION	-	-	-	-	-	*	0	-	0	-		•		+			-			•				
						0																		
IMPACTS TO RECREATION USERS	-	-	-	*	•												-			•				
INFRASTRUCTURE IN MEDIAN	-	1			-	*	0									_	-							
						T	-							- Ľ										
COATINGS (COLOR)			-					*	0															
LIGHTING	-	-	-				**	•		-				-	_		-							
LIGHTING							75	•										6						
LANDSCAPING				-		1	茶		眷		*		*			•								
TUNNEL DODTAL AFOTUFTIOD	_						-							_										
TUNNEL PORTAL AESTHETICS		-		-	<u> </u>	*	•	•	•					-		-	<u> </u>	-		-			-	
INCIDENT MANAGEMENT PLAN	1			-			茶	•							1				-					
C.R. 314 FRONTAGE ROAD RETAINING WALL FASCI	4		-	-	-	-			*	•	•	•		-			-	-		-		-		-
SOUTH SIDE OF W.B. BRIDGE OVER CLEAR CREEK	-	-	-		-	-								-			-		-		_	-		
	3												3	- 0				5						
TRAILHEAD IMPROVEMENTS	-	-	-	-		*	_	•		•			•	-		•	-	-		-		•	-	
ENHANCEMENT OPPORTUNITIES	-	-			-			*		*	•	-	*	-		•	-					*	÷	•
			*	<u>,</u> (70 -	PACKA		1	PACK	CE 1	D	PACKAGE	2	31 1			75 7	2 3	5 17		PACK	AGE 3	

Shaded Items are Complete Discuss Criteria Presentation of Concepts
Follow-up (As Needed)

NOTE: FINAL DESIGN AND CONSTRUCTION WILL CONTINUE THROUGH MARCH 2014. AFTER FEBRUARY 2013, TECHNICAL TEAM MEETINGS WILL OCCUP ON AN AS NEEDED BASIS. LESS THAN ONCE A MONTH

Follow up: Impacts to traffic

- Strategy to minimize traffic impacts
- Stakeholder concerns and input
- Review of geotechnical investigation closures July 24-27 and 30







Process Affirmation

- CSS process guidelines
- EA continuation to Final design
- Opportunities to create context specific rationale
- Acknowledge and define specific and concerns
- Document in CSS commitments table



Step 1 Define Desired Outcomes and Actions

Step 2 Endorse the Process

Step 3 Establish Criteria

Step 4 Develop Alternatives and Options

Step 5 Evaluate, Select, and Refine Alternatives and Options

Step 6 Finalize Documentation and Evaluation Process

Balancing Median and Creek Impacts through CSS

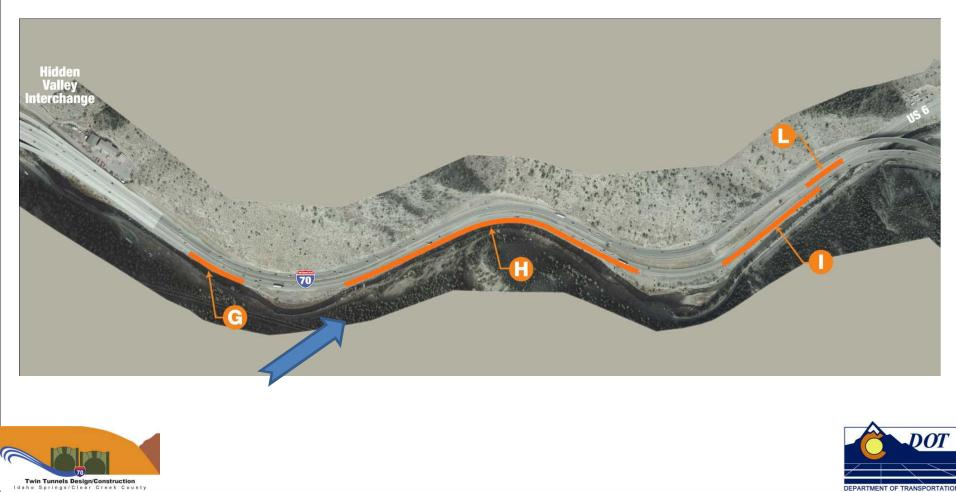
- Engineering Design Criteria
- Mountain Mineral Belt Aesthetic Guidelines
- I-70 Mountain Corridor CSS Commitments





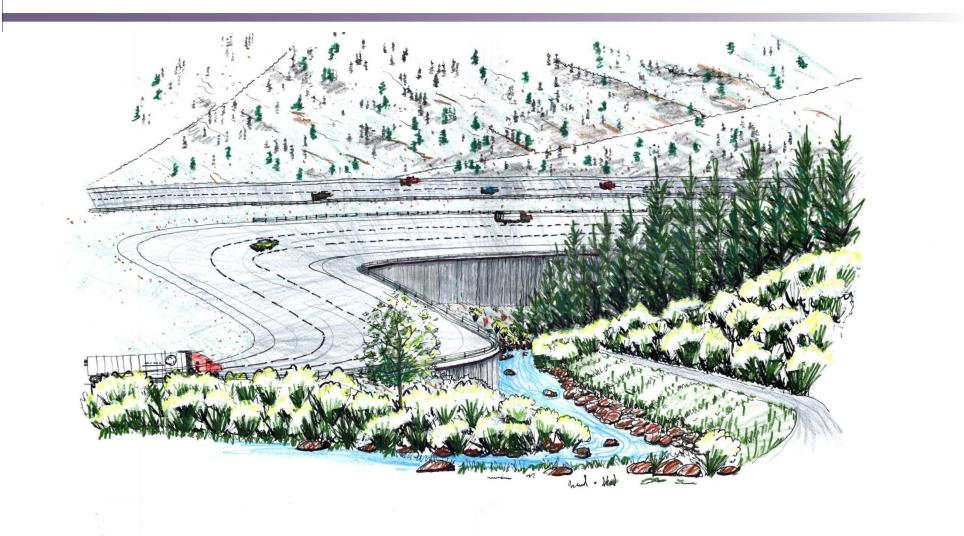


Twin Tunnels - CM/GC Design **East Wall Locations**






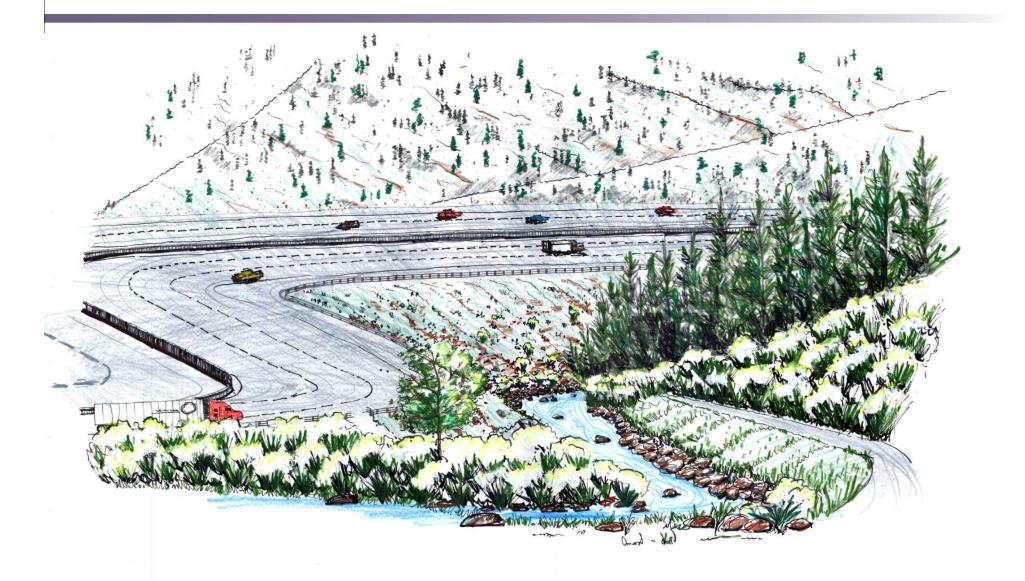
Current Wall H Perspective




Current Wall H Cross-Section



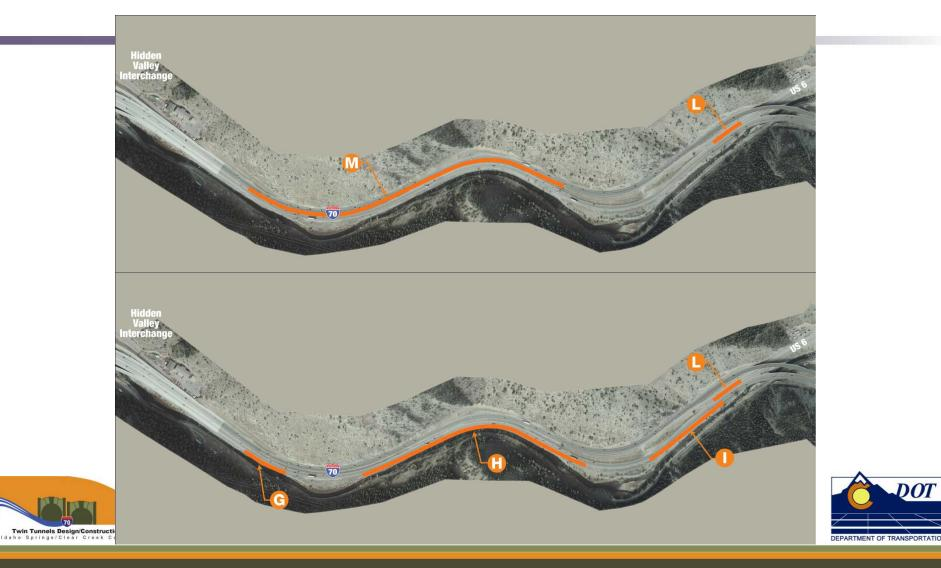
Median Shift Wall H Perspective



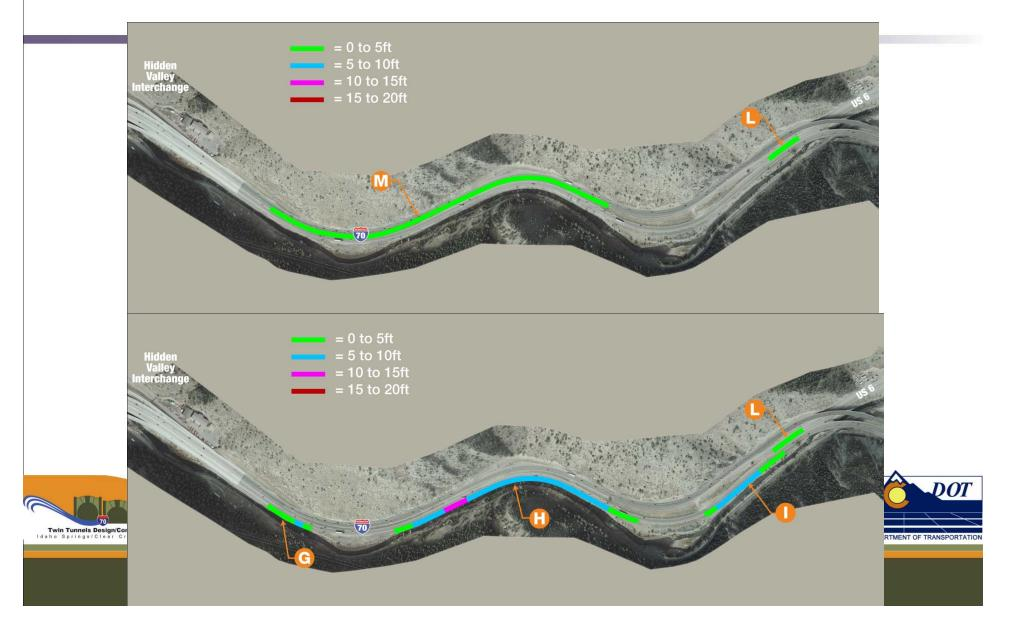
Median Shift Wall H Cross-Section



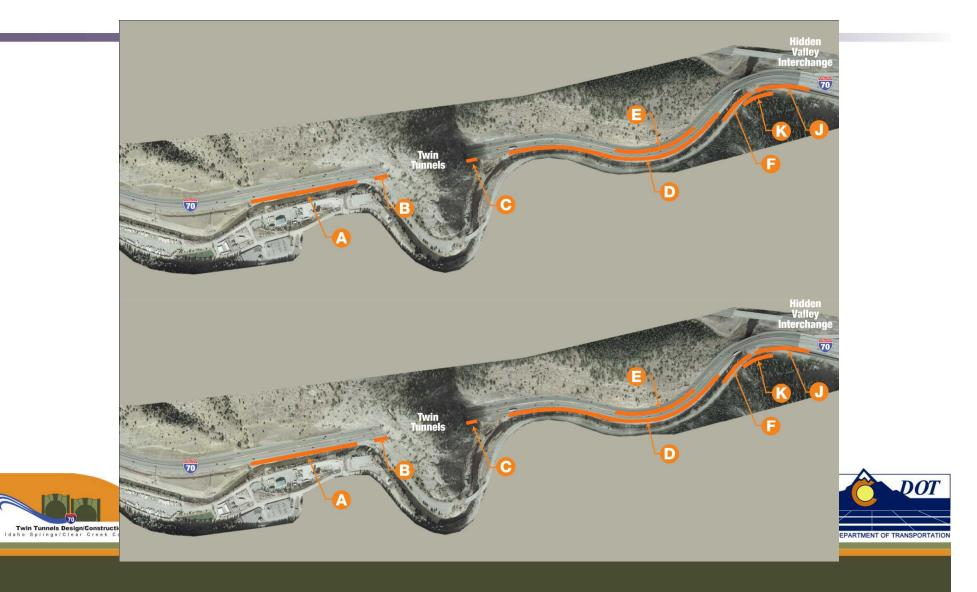
Twin Tunnels – Median Shift Analysis East Wall Locations



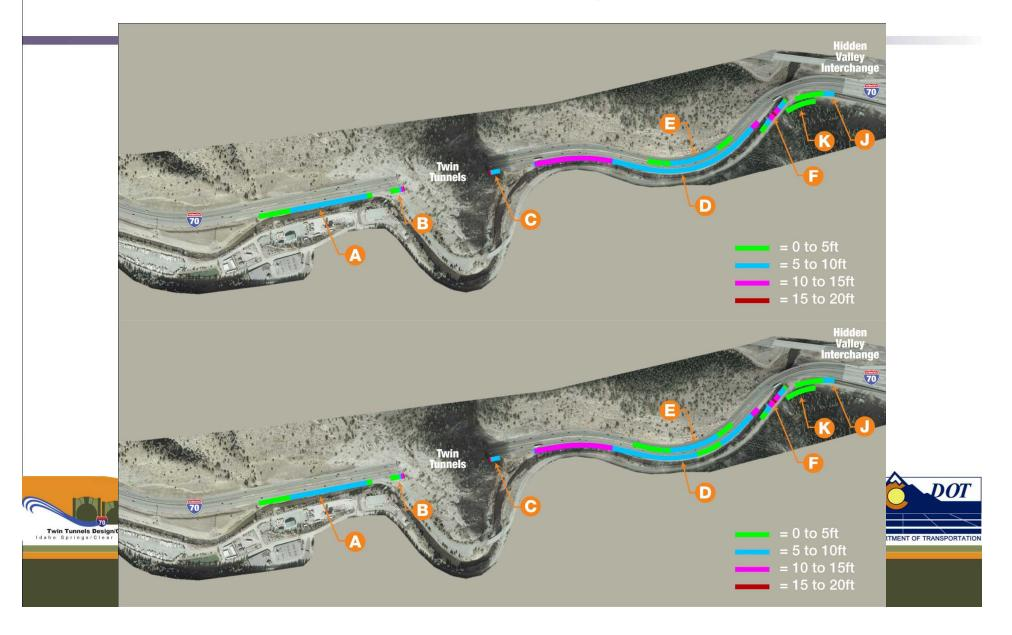
Twin Tunnels – Median Shift Analysis East Wall Heights



Twin Tunnels – Median Shift Analysis West Wall Locations



Twin Tunnels – Median Shift Analysis West Wall Heights







Alignment Option Comparison

Key differentiators

- EA alignment reduces median encroachment, improves sight lines and is more consistent with the letter of the aesthetic guidance
- Median shift alignment is easier to construct, reduces overall visual impact, prioritizes creek protection and enhancement opportunities





Criteria: CR 314 Frontage Road Wall Fascia

Review of Frontage Road PLT/TT process:

- Acknowledgement of aesthetic variance to allow cut wall
- Consideration of 3 wall types
 - » Rockery, Soil Nail with sculptured shotcrete, Soil Nail with formliner
 - » Endorsement of soil nail with shotcrete as the structural wall

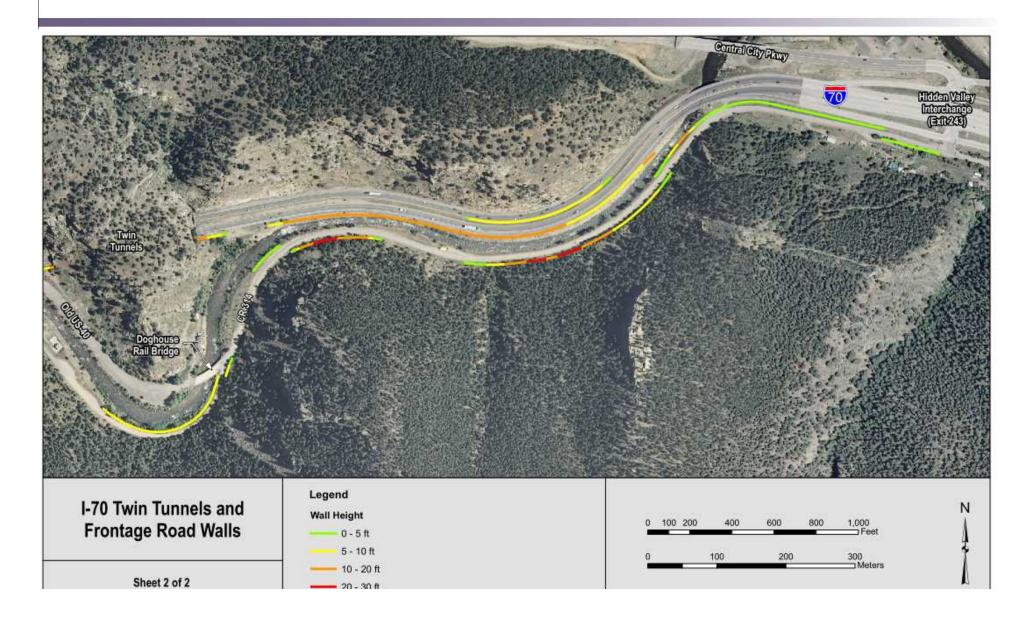
with an endorsed wall fascia

wall fasciaa

- Consideration of tiering and undulation
 - » Allowable extension of walls above 12 feet
 - Preference of stack rock aesthetic for



East wall locations



Criteria: CR 314 Frontage Road Wall Fascia

Additional Criteria:

How well does the wall aesthetic adhere to the Frontage Road process?





Next Steps

Agenda for July 26th Technical Team Meeting in Idaho Springs

- Present proposed solutions that meet criteria for:
 - » CR 314 Frontage Road Wall Fascia
 - » Tunnel Lining
 - » Bridge Aesthetics
 - » Public Information
 - » Infrastructure in Median
 - » Trailhead Improvements
 - » Tunnel Portal





END OF PRESENTATION

