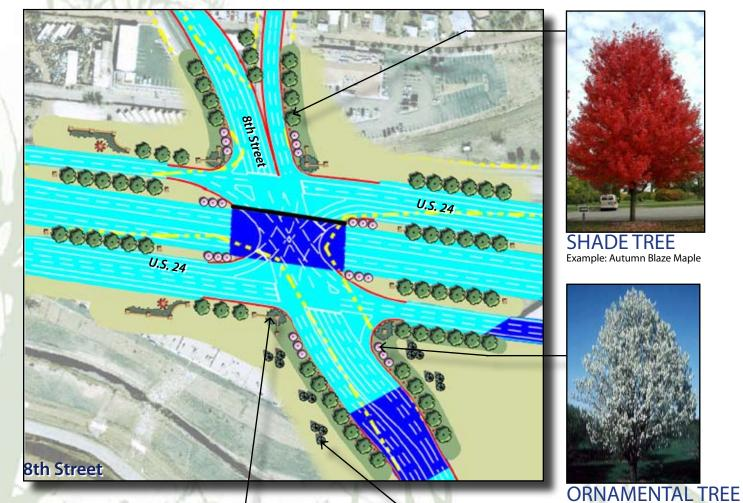

URBAN SECTION- GATEWAY LANDSCAPE GUIDELINES





EVERGREEN SHRUB Example: Hughes Juniper

NOTE: Colorado Department of Transportation is willing to install types of plants appropriate to US 24 as long as another party maintains the plants. Said plant material will not be installed until a formalizing agreement on material and ownership has been established as part of the final landscape design.

Gateway Plantings

	Shade Trees
	Common Name
	Emerald Queen Maple
	Autumn Blaze Maple
	Marshall Ash
	Sunburst Honeylocust
	Evergreen Trees
	Common Name
	Blue Spruce
	Austrian Pine
	Ornamental Trees
	Common Name
	Chanticleer Pear
	Spring Snow Crabapple
	Bechtel Flowering Crabapple
	Deciduous Shrubs
	Common Name
	Varigated Dogwood
	Coral Beauty Cotoneaster
	Arnold's Dwarf Forsythia
	Lodense Privet
	Pink Flowering Almond
	Tall hedge Buckthorn
	Burning Bush
	Smoke Tree
	Cistina Plum
	Common Lilac
	American Cranberry Bush
i,	Weigela
ŕ	Yellow Currant
1	Double Red Shrub Rose
i.	Diabolo Ninebark
	Evergreen Shrubs
1	Manhattan Euonymus
	Sea Green Juniper
	Hughes Juniper
	Compact Oregon Grape Holly
Ľ.	Slowmound Mugo Pine
h,	Gnome Pyracantha
1	Ornamental Grasses
l	Feather Reed Grass
1	Pampas Grass
	Blue Avena Grass
	Miscanthus Grass
	Little Bluestem

Example: Chanticleer Pear

EVERGREEN TREE

Example: Blue Spruce



SHADE TREE Example: Marshall Ash



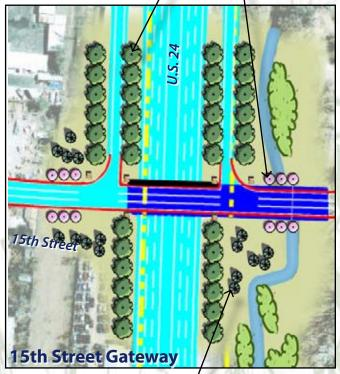








ORNAMENTAL TREES Example: Spring Snow Crabapple







The Entryway