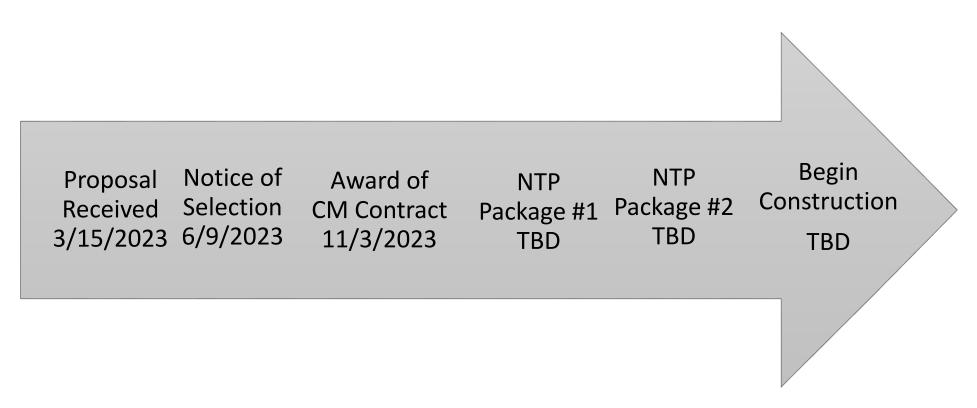


Vasquez Blvd – I-270 to 64th Avenue Project Dashboard

This document provides monthly progress and financial updates on current CDOT projects.

Key Dates

The following image shows the progression of the key project dates.



1

Proposal Received: 3/15/2023

Notice of Selection: 6/9/2023

Award of CM Contract: 11/3/2023

Notice to Proceed Package #1: TBD

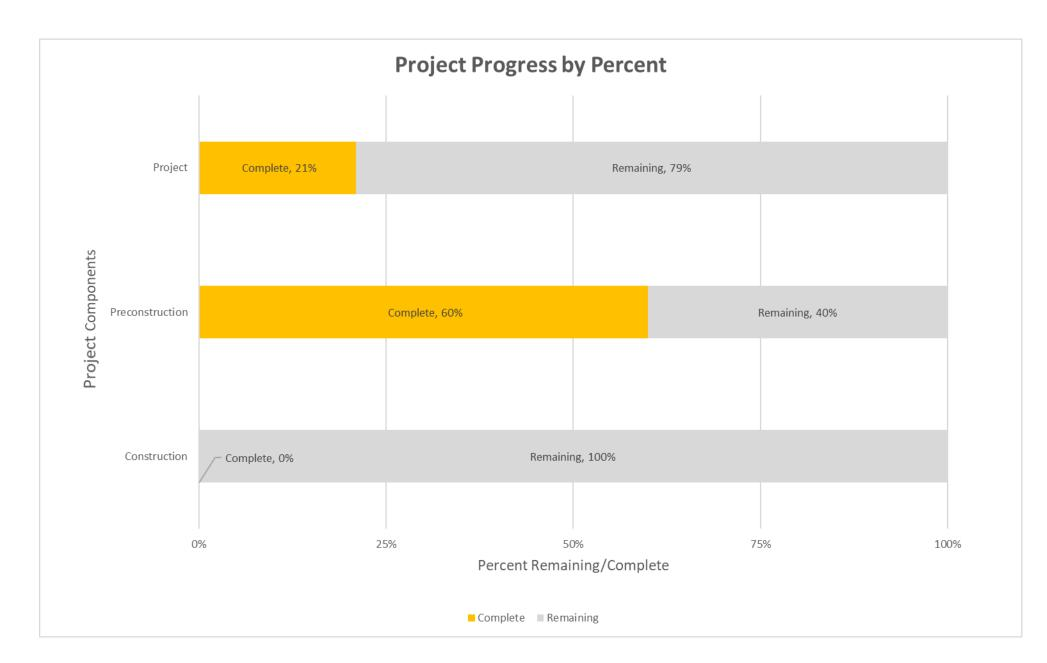
Notice to Proceed Package #2: TBD

Begin Construction: TBD



Project Progress by Percent

The following Bar chart shows the percent complete and remaining for the overall project, design, and construction.



Overall Project: 21% Complete, 79% Remaining

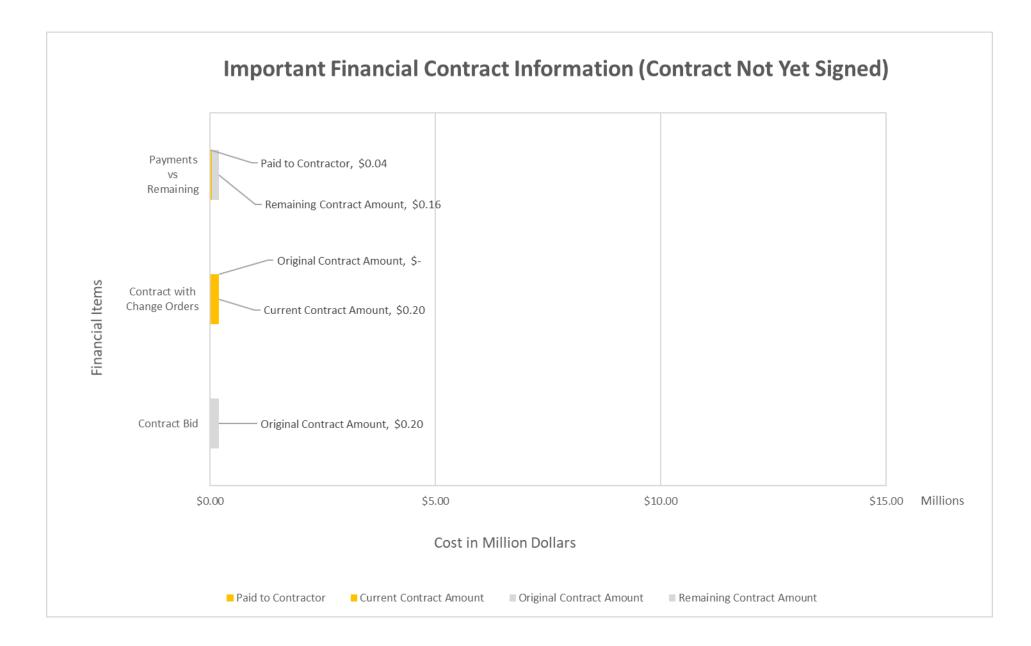
Design: 60% Complete, 40% Remaining

Construction: 0% Complete, 100% Remaining



Important Financial Contract Information

The following Bar chart shows the projects payments vs remaining amount, total current contract vale and change orders to date, and contract's bid amount.



Initial Contract Value: \$200,000

Payments to date: \$41,175 Payments remaining – \$158,825

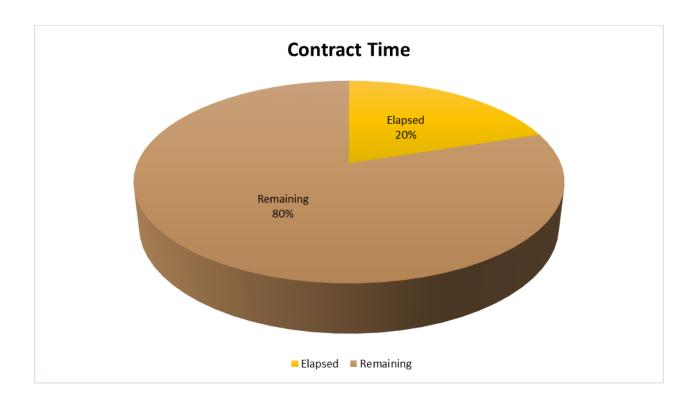
Current Contract Value: TBD, Total Change Orders to Date: N/A

Initial Contract Value: TBD



Contract Time

The following pie chart shows total contract time, contract elapsed time, and contract remaining time.



Total Contract time: 200 days

Elapsed Contact time: 40 days, 20%

Contract Time Remaining: 160, 80%