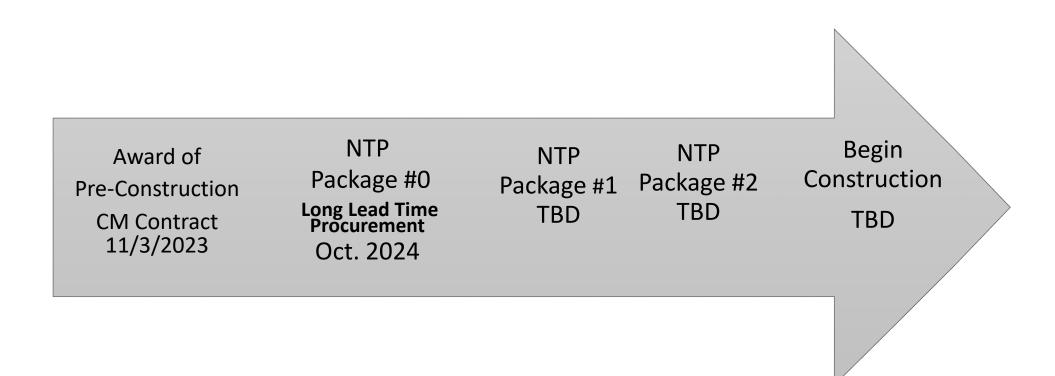


### Vasquez Blvd – I-270 to 64<sup>th</sup> Avenue Project Dashboard

This document provides monthly progress and financial updates on current CDOT projects.

### **Key Dates**

The following image shows the progression of the key project dates.



1

Award of Pre-Construction CM Contract: 11/3/2023

Notice to Proceed Package #0: October 2024

Notice to Proceed Package #1: TBD

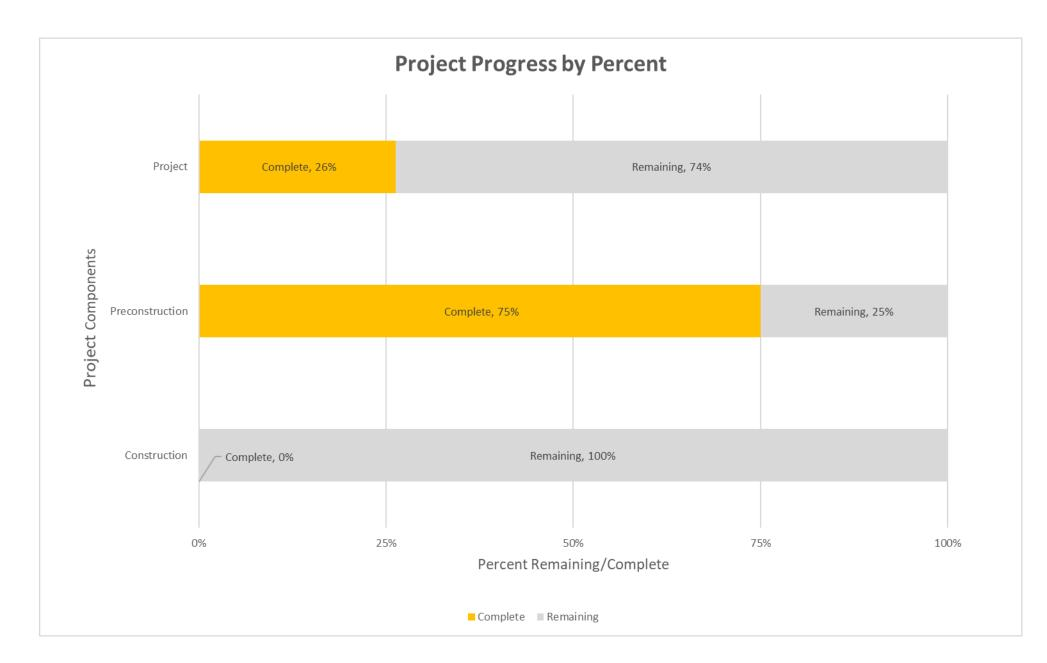
Notice to Proceed Package #2: TBD

Begin Construction: TBD



### **Project Progress by Percent**

The following Bar chart shows the percent complete and remaining for the overall project, design, and construction.



Overall Project: 26% Complete, 74% Remaining

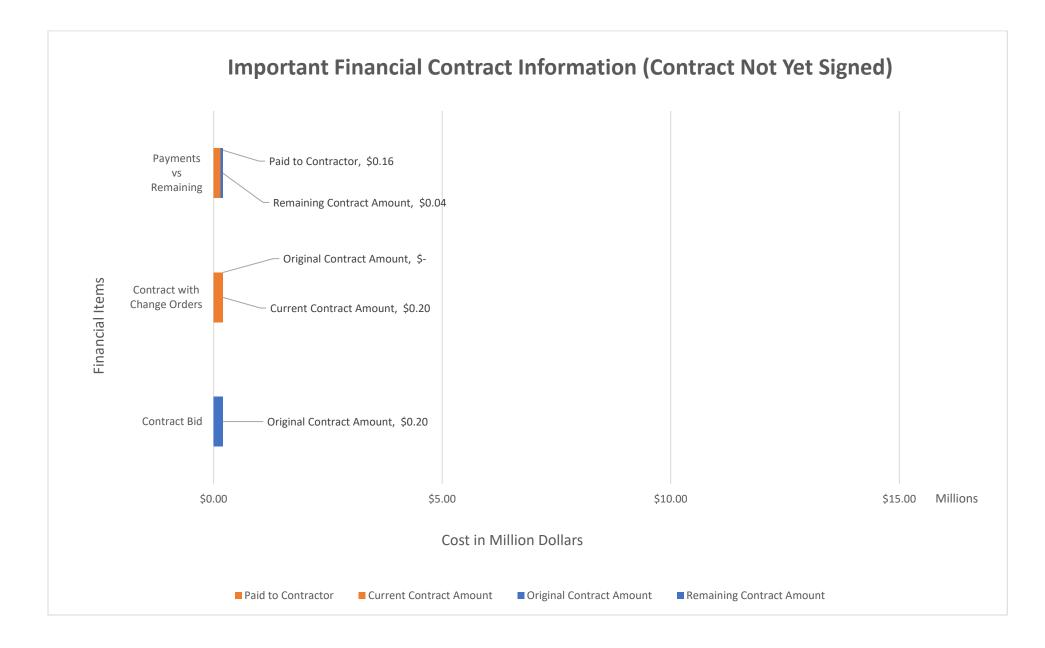
Design: 75% Complete, 25% Remaining

Construction: 0% Complete, 100% Remaining



## **Important Financial Contract Information**

The following Bar chart shows the projects payments vs remaining amount, total current contract vale and change orders to date, and contract's bid amount.



Initial Contract Value: \$200,000

Payments to date: \$162,440 Payments remaining – \$37,560

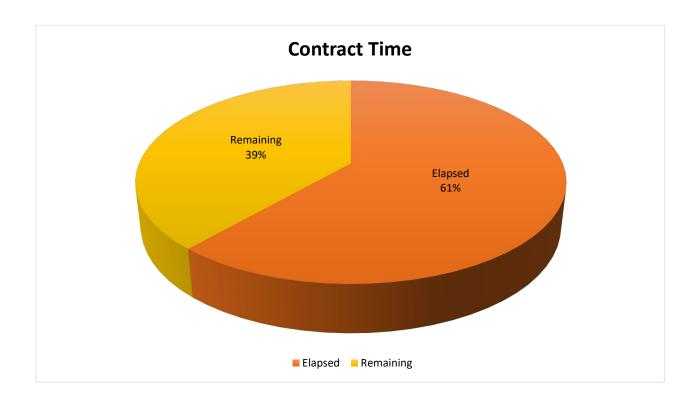
Current Contract Value: TBD, Total Change Orders to Date: N/A

Initial Contract Value: TBD



#### **Contract Time**

The following pie chart shows total contract time, contract elapsed time, and contract remaining time.



Total Contract time: 200 days Elapsed Contact time: 123 days, 61%

Contract Time Remaining: 77, 39%