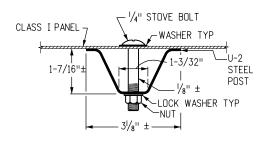
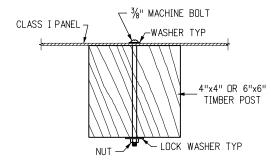
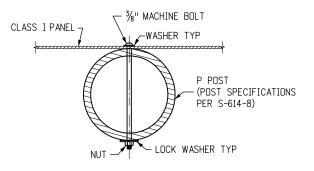
## TYPICAL SINGLE BRACKET CLASS I PANEL WASHER TYP BOLT WASHER TYP BOLT WASHER TYP BOLT WASHER TYP BOLT BOLT BOLT BOLT WASHER TYP BOLT BOLT BOLT BOLT

## TYPICAL ROUND STEEL POLE SECTION







TYPICAL U-2 POST SECTION

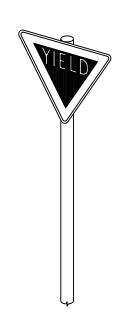
TYPICAL TIMBER POST SECTION

TYPICAL P POST SECTION


## GENERAL NOTES

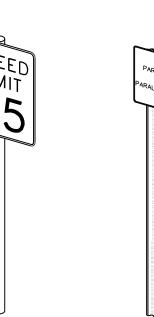
- 1. TIMBER SIGN POSTS MAY ONLY BE USED FOR TEMPORARY SIGNAGE DURING CONSTRCTION. TUBULAR STEEL SHALL BE USED FOR PERMANENT INSTALLATIONS.
- 2. CLASS I SIGN PANELS ARE THOSE THAT DO NOT REQUIRE BACKING ZEES. SIGN PANELS UP TO 60 INCHES IN WIDTH MAY BE ATTACHED DIRECTLY TO T BRACKETS. SIGN PANELS UP TO 48 INCHES IN WIDTH MAY BE ATTACHED DIRECTLY TO U BRACKETS. CLASS I SIGN PANELS SHALL BE 0.10 INCHES MINIMUM THICKNESS SINGLE SHEET ALUMINUM.
- 3. CLASS I SIGN PANELS SHALL BE FASTENED TO THE U-2 POST WITH 1/4 INCH DIAMETER STOVE BOLTS AND TO TIMBER POSTS AND P POST WITH 3/8 INCH DIAMETER MACHINE BOLTS. SEE STANDARD PLANS S-614-20 AND S-614-22 FOR EXCEPTIONS.
- 4. A WASHER WITH A DIAMETER OF 1.25 INCHES SHALL BE PLACED BETWEEN THE BOLT HEAD AND THE FACE OF THE SIGN PANEL. THE WASHER SHALL NOT COVER ANY LETTERING ON THE SIGN PANEL THAT COULD CONFUSE THE TRAVELING PUBLIC. A 1 INCH DIAMETER WASHER SHALL BE PLACED BETWEEN THE NUT AND TIMBER POST.
- 5. BOLTS, NUTS AND WASHERS SHALL BE GALVANIZED OR CADMIUM PLATED.
- 6. THE RETREOFLECTIVE SHEETING SHALL BE ON THE DEPARTMENT'S APPROVED PRODUCT LIST.
- 7. FOR SIGN PLACEMENT SEE STANDARD PLAN S-614-1.
- 8. U-2 POSTS MAY ONLY BE USED FOR DELINEATORS, MILE MARKERS AND STRUCTURE NUMBER PLAQUES. "U" SHAPE STEEL POSTS SHALL BE A UNIFORM FLANGED CHANNEL SECTION MADE FROM HOT ROLLED STRUCTURAL STEEL, RE-ROLLED RAIL STEEL, OR NEW BILLET STEEL HAVING A MINIMUM YIELD STRENGTH OF AT LEAST 30,000 PSI, AND A MINIMUM TENSILE STRENGTH OF AT LEAST 50,000 PSI. U" SHAPE POSTS SHALL WEIGH 2 LBS/FT, EXCEPT THAT A MILL TOLERANCE OF MINUS 3% OF THE WEIGHT OF ANY ONE POST WILL BE ALLOWED. "U" SHAPE POSTS SHALL HAVE INCH HOLES DRILLED OR PUNCHED ON 1 INCH OR 2 INCH CENTERS FOR THE TOP 4 FEET OF THE POST AS A MINIMUM, WITH THE FIRST HOLE 1 INCH FROM THE TOP OF THE POST. COLOR OF POSTS SHALL BE INTERSTATE GREEN.
- 9. VERTICAL SPACING BETWEEN PANELS ON THE SAME POST SHALL BE 1 INCH TO 1  $\frac{1}{2}$  INCH.

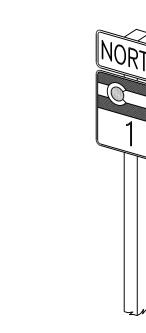












TYPICAL CLASS I GROUND SIGNS

Computer File Information		
Creation Date: 07/04/12		
Created By: KCM		
Last Modification Date: 03/01/24		
Last Modified By: YSaucedo		
CAD Ver.: MicroStation V8 Scale: Not to Scale Units: English		

	Sheet Revisions		
	Date:	Comments	
₹-1	03/01/24	Revised notes 2, 3, 4 and 9. Added a Typical P Post Section detail.	
$\bigcap$			
$\bigcap$			
$\bigcap$			

## Colorado Department of Transportation



2829 W. Howard Pl. Denver, CD 80204 Phone: 303-757-9654 FAX: 303-757-9219

EΒ

Traffic & Safety Engineering

STANDARD PLAN NO. S-614-2

Standard Sheet No. 1 of 1

Issued By: Traffic & Safety Engineering Branch July 31, 2019

Project Sheet Number: